

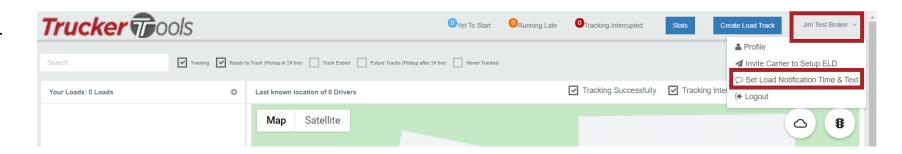
Trucker Tools How to use the Automated Tracking Reminder Messages

Operations Team Trucker Tools

not for distribution

Step 1:

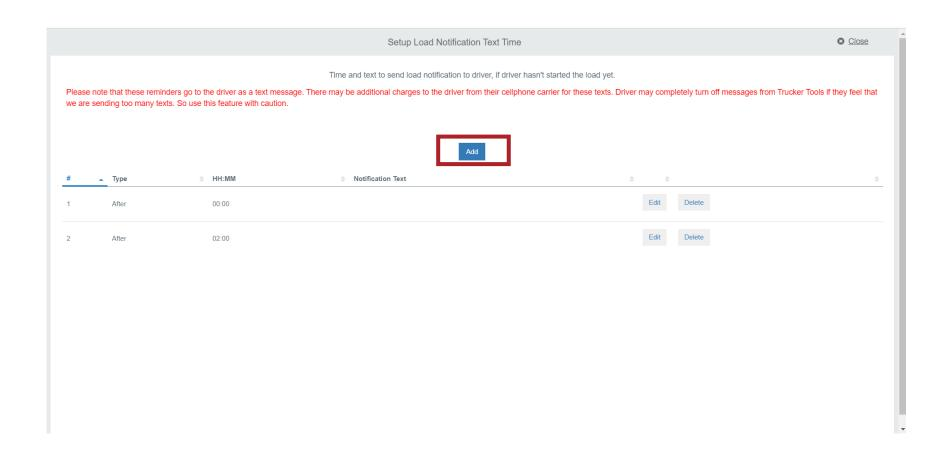
- Select the menu in the upper right corner
- Select "Set Load Notification Time & Text"





Step 2:

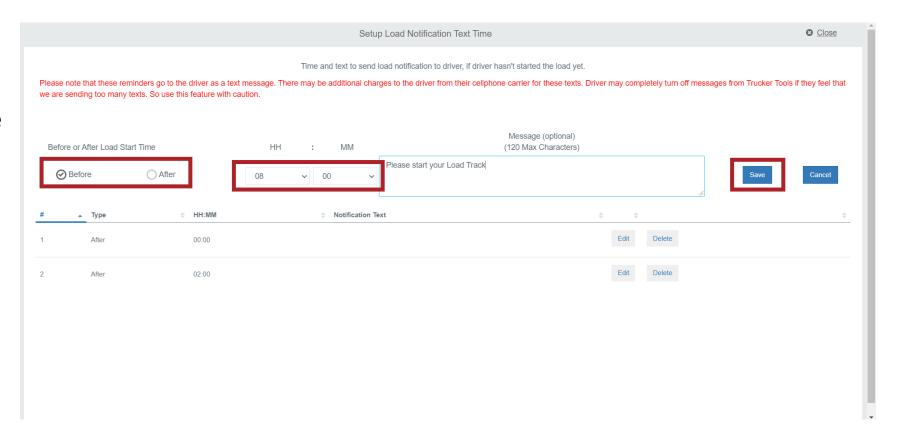
- View previously saved messages and notifications
- To add a new notification, select "Add"





Step 3:

- Choose to send the notification before or after the start time
- Select the number of hours before or after the start time you want the driver to receive a notification
- Add your custom message, then select "Save"





Step 4:

- Your custom reminder notification will appear in the list below
- You will have the option to edit or delete your notification

